

CG Absolute Return Fund

Fund information as at:

Fund price:

Status:

30th Sept 2022

£136.45

Open

Investment objective

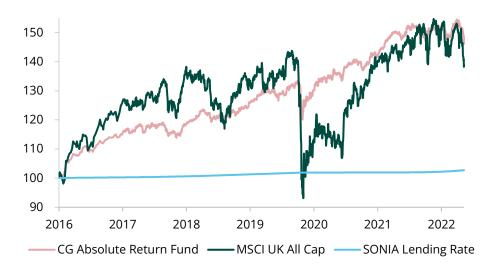
To achieve absolute returns through asset allocation across equities, bonds and commodities. In most cases bond investments are made directly and equity investments via collective funds such as ETFs and listed closed ended funds.

| Fund information | |
|---------------------|-----------|
| Fund Size | £1,080m |
| Dividend Yield | < 1.5% |
| Management Fee | 0.35% |
| Total Expense Ratio | 0.45% |
| Comparator Index | GBP SONIA |

| Return histo | ry (total | returns) | |
|--------------|-----------|----------|------|
| 1 month | -4.5% | 2021 | 8.9% |
| 3 months | -1.0% | 2020 | 7.2% |
| 6 months | -3.7% | 2019 | 8.2% |
| Year to date | -3.7% | 2018 | 1.5% |
| 1 year | -1.6% | 2017 | 6.3% |
| | | | |

| Largest fund/equity holding | gs |
|----------------------------------|------|
| Ishares MSCI JP ESG Screened ETF | 3.5% |
| SPDR MSCI Europe Energy ETF | 3.1% |
| Grainger | 1.6% |
| Vonovia | 1.5% |
| Greencoat UK Wind | 1.4% |

Performance since inception (total return)

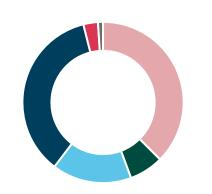


| Largest bond holdings | |
|------------------------|------|
| UK I/L 0.125% 22/03/24 | 6.0% |
| UK I/L 2.50% 17/07/24 | 4.5% |
| US I/L 0.75% 15/02/45 | 1.9% |
| US I/L 1.375% 15/02/44 | 1.8% |
| US I/L 1.00% 15/02/46 | 1.1% |

| Currency exposure | |
|-------------------|-----|
| GBP | 50% |
| USD | 25% |
| SEK | 3% |
| EUR | 7% |
| JPY | 11% |
| Other | 4% |

Asset allocation





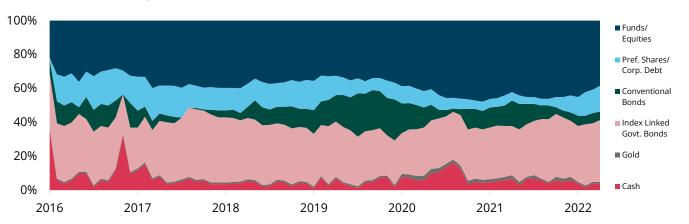
| Fund/equity breakdown | |
|------------------------|-----|
| Property | 11% |
| Equities | 11% |
| Infrastructure | 6% |
| Loans | 3% |
| Energy & Commodity | 4% |
| Private Equity / Hedge | 1% |

© Copyright CGAM 2022

cgam

CG Absolute Return Fund

Asset allocation development (%)



| Risk data | 5 Yr Return Annualised | 5 Yr Standard Deviation | 5 Yr Max Drawdown | Since Inception Return Annualised | Since Inception Standard Deviation | Since Inception Max Drawdown |
|----------------------|---------------------------|----------------------------|----------------------|--------------------------------------|---------------------------------------|---------------------------------|
| Absolute Return Fund | 4.7 | 5.3 | -4.5 | 6.2 | 5.3 | -4.5 |
| MSCI UK All Cap GR | 1.9 | 14.4 | -25.3 | 5.1 | 13.3 | -25.3 |
| SONIA Lending Rate | 0.5 | 0.1 | 0.0 | 0.4 | 0.1 | 0.0 |

| Fund details | |
|-----------------|--|
| Launch | 20th May 2016 |
| Fund size | £1,080m |
| No. of holdings | 254 |
| Min. investment | £100,000 (Waived at Directors' discretion) |
| Dealing | Daily Pricing and Dealing cut off 14:00 |
| Dealing fax | +3531 542 2859 |
| ISIN number | IE00BYQ69B30 |
| Administrator | Northern Trust |
| Dividend | Annual £1.86 per share 30/11/21 |
| Eligibility | ISA, SIPP and Direct Invest eligible Eligible but not suitable for NURS or as an investment for a UCITS fund |
| Structure | Dublin listed UCITS Compliant fund. Recognised by the FCA with reporting. |

Managers

Peter Spiller

Peter founded CG Asset Management (CGAM) in 2000 and has managed the fund since inception. Prior to founding CGAM, Peter was a partner and strategy director at Cazenove & Co Capital Management and a US equity investor at Capel Cure Myers.

Alastair Laing

Alastair joined CGAM in 2011 and has managed the fund since that time. Alastair joined CGAM from HgCapital LLP and prior to that worked with the mergers and acquisitions team at Deloitte LLP.

Chris Clothier

Chris joined CGAM in 2015 and has managed the fund since that time. Chris joined CGAM from IPGL Limited, a private investment vehicle. Prior to that he worked at MMC Ventures.

This report is issued to and intended for professional or sophisticated investors, financial advisors and fund platforms. If you are in any doubt about whether the fund is suitable for you, please contact a financial advisor. Performance figures have been calculated by CG Asset Management Ltd based on information provided by Morningstar and Northern Trust International Fund Administration Services (Ireland) Ltd. CG Asset Management is authorised and regulated by the Financial Conduct Authority.

Fund performance is shown after deduction of all fees and management charges, and on the basis of income being reinvested. Past performance is not a guide to future performance. The value of the shares and the income from them can go down as well as up and you may not get back the full amount originally invested. The value of overseas investments will be influenced by the rate of exchange. Although CG Asset Management considers the information included in this document to be reliable, no warranty is given to its accuracy or completeness. The Fund Prospectus and Key Information Documents are available at www.cgasset.com.