

Dollar Fund (GBP Hedged)

Fund information as at:

Fund price:

Status:

30th April 2022

£104.38

Open

Investment objective

To achieve real returns through long only investment in Treasury Inflation Protected Securities (US government index linked bonds). All US dollar currency exposure is hedged back to Pound Sterling.

Fund information	
Fund Size	£884m
Hedged Class Size	£440m
Dividend Yield	< 2%
Management Fee < £1bn	0.25%
Management Fee > £1bn	0.15%
Total Expense Ratio	0.34%

-2.7%	2021	5.2%
-3.6%	2020	10.5%
-4.9%	2019	7.4%
-6.2%	2018	-2.6%
0.2%	2017	1.4%
	-3.6% -4.9% -6.2%	-3.6% 2020 -4.9% 2019 -6.2% 2018

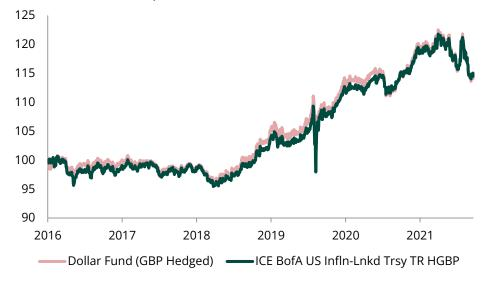
Largest holdings			
US I/L 0.75% 15/02/45	5.3%		
US I/L 1.375% 15/02/44	5.1%		
US I/L 0.375% 15/07/27	4.7%		
US I/L 1.75% 15/01/28	4.1%		
US I/L 0.75% 15/07/28	3.8%		

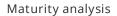
Credit ratings	
AAA	100%
AA	0%
A	0%
BBB	0%
BB and below	0%

Characteristics	
Number of bonds	41
Yield to Maturity (real)	-0.1%
Average Maturity	10 Yrs
Average coupon (real)	1.0%
Composite rating	AAA

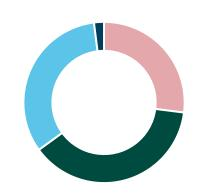
Duration history	
30 Apr 22	8.8
30 Sep 21	8.5
30 Sep 20	10.3
30 Sep 19	8.9
30 Sep 18	7.4
30 Sep 17	6.8

Performance since inception (total return)



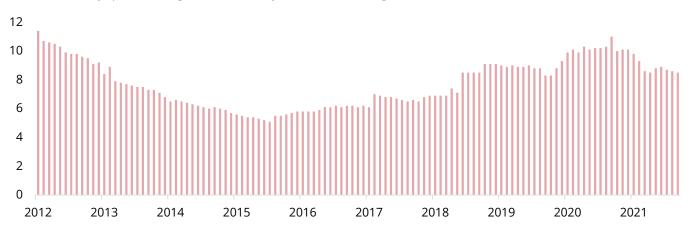








Dollar Fund (GBP Hedged)



Duration history (prior to August 2016 history relates to unhedged share class of Dollar Fund)

Risk data	3 Yr Return Annualised	3 Yr Standard Deviation	3 Yr Max Drawdown	Since Inception Return Annualised	Since Inception Standard Deviation	Since Inception Max Drawdown
Dollar Fund (Hedged)	4.3	5.6	-6.2	2.6	4.6	-6.2
ICE BofA US I/L TR HGBP	4.8	4.9	-5.4	2.4	4.2	-5.4

Fund details		
Launch	15th August 2016	
Class size	£440m	
No. of holdings	41	
Min. investment	£100,000 (Waived at Directors' discretion)	
Dealing	Daily Pricing and Dealing cut off 14:00	
Dealing fax	+3531 542 2859	
ISIN number	IE00BY7QHV89	
Administrator	Northern Trust	
Dividend	Annual £1.43 per share 30/11/21	
Eligibility	ISA, SIPP and Direct	
Structure	Dublin listed UCITS Compliant fund. Recognised by the FCA with reporting status.	

Managers

Peter Spiller

Peter founded CG Asset Management (CGAM) in 2000 and has managed the fund since inception. Prior to founding CGAM, Peter was a partner and strategy director at Cazenove & Co Capital Management and a US equity investor at Capel Cure Myers.

Alastair Laing

Alastair joined CGAM in 2011 and has managed the fund since that time. Alastair joined CGAM from HgCapital LLP and prior to that worked with the mergers and acquisitions team at Deloitte LLP.

Chris Clothier

Chris joined CGAM in 2015 and has managed the fund since that time. Chris joined CGAM from IPGL Limited, a private investment vehicle. Prior to that he worked at MMC Ventures.

This report is issued to and intended for professional or sophisticated investors, financial advisors and fund platforms. If you are in any doubt about whether the fund is suitable for you, please contact a financial advisor. Performance figures have been calculated by CG Asset Management Ltd based on information provided by Morningstar and Northern Trust International Fund Administration Services (Ireland) Ltd. CG Asset Management is authorised and regulated by the Financial Conduct Authority.

Fund performance is shown after deduction of all fees and management charges, and on the basis of income being reinvested. Past performance is not a guide to future performance. The value of the shares and the income from them can go down as well as up and you may not get back the full amount originally invested. The value of overseas investments will be influenced by the rate of exchange. Although CG Asset Management considers the information included in this document to be reliable, no warranty is given to its accuracy or completeness. The Fund Prospectus and Key Information Documents are available at www.cgasset.com.

CG Asset Management, 20 King Street, London EC2V 8EG | Tel + 44 (0)203 906 1633 | www.cgasset.com

© Copyright CGAM 2022