

Real Return Fund

Fund information as at:

Fund price:

Status:

31st March 2022

£209.38

Open

Investment objective

To achieve real returns through long only investment into a global portfolio of government index linked bonds outside the United Kingdom.

Return history (total returns)

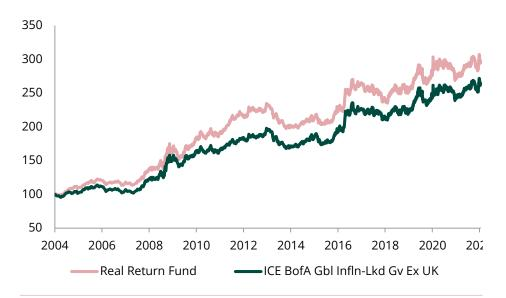
Fund information	
Fund Size	£600m
Class Size	£457m
Dividend Yield	< 3%
Management Fee < £500m	0.30%
Management Fee > £500m	0.20%
Total Expense Ratio	0.39%

1 month 0.1% 2021 4.1% 3 months -0.7% 2020 8.0% 6 months 0.8% 2019 2.6% Year to date -0.7% 2018 3.5% 1 year 8.1% 2017 -4.4%

Largest holdings

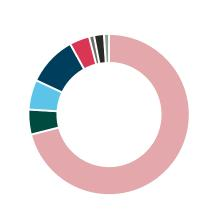
-	-	
US I/L	2.00% 15/01/26	3.9%
US I/L	2.375% 15/01/27	3.7%
US I/L	1.00% 15/02/46	3.5%
US I/L	0.75% 15/02/45	3.5%
US I/L	1.375% 15/02/44	3.3%

Performance since inception (total return)



Asset allocation

USA	71%
Sweden	5%
Japan	6%
Germany	10%
Canada	4%
Denmark	1%
Australia	2%
Cash	1%



Credit ratings

AAA	100%
AA	0%
A	0%
BBB	0%
BB and below	0%

Characteristics

Number of bonds	65
Yield to Maturity (real)	-1.1%
Average Maturity	9.1 Yrs
Average coupon (real)	1%
Composite rating	AAA

Duration history

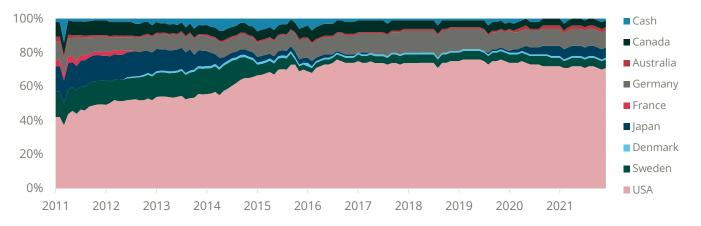
31 Mar 22	8.2
30 Sep 21	8.6
30 Sep 20	8.6
30 Sep 19	7.6
30 Sep 18	6.4
30 Sep 17	6.2

© Copyright CGAM 2022



Real Return Fund

Asset allocation development (%)



Risk data	5 Yr Return Annualised	5 Yr Standard Deviation	5 Yr Max Drawdown	Since Inception Return Annualised	Since Inception Standard Deviation	Since Inception Max Drawdown
Real Return Fund	2.5	7.7	-9.1	6.2	8.6	-15.2
ICE BofA Gbl I/L Gov (Ex UK)	3.3	7.3	-8.6	5.9	8.7	-12.3

Fun	d d	eta	ils

Launch	3rd August 2004
Class size	£457m
No. of holdings	65
Min. investment	£100,000 (Waived at Directors' discretion)
Dealing	Daily Pricing and Dealing cut off 14:00
Dealing fax	+3531 542 2859
ISIN number	IE0034304117
Administrator	Northern Trust
Dividend	Annual £3.00 per share 30/11/21
Eligibility	ISA, SIPP and Direct
Comparator Index	ICE BofA Gbl Infln-Lkd Gv Ex UK
Structure	Dublin listed UCITS Compliant fund. Recognised by the FCA with reporting status.

Managers

Peter Spiller

Peter founded CG Asset Management (CGAM) in 2000 and has managed the fund since inception. Prior to founding CGAM, Peter was a partner and strategy director at Cazenove & Co Capital Management and a US equity investor at Capel Cure Myers.

Alastair Laing

Alastair joined CGAM in 2011 and has managed the fund since that time. Alastair joined CGAM from HgCapital LLP and prior to that worked with the mergers and acquisitions team at Deloitte LLP.

Chris Clothier

Chris joined CGAM in 2015 and has managed the fund since that time. Chris joined CGAM from IPGL Limited, a private investment vehicle. Prior to that he worked at MMC Ventures.

CG Asset Management, 20 King Street, London EC2V 8EG | Tel + 44 (0)203 906 1633 | www.cgasset.com

This report is issued to and intended for professional or sophisticated investors, financial advisors and fund platforms. If you are in any doubt about whether the fund is suitable for you, please contact a financial advisor. Performance figures have been calculated by CG Asset Management Ltd based on information provided by Morningstar and Northern Trust International Fund Administration Services (Ireland) Ltd. CG Asset Management is authorised and regulated by the Financial Conduct Authority.

Fund performance is shown after deduction of all fees and management charges, and on the basis of income being reinvested. Past performance is not a guide to future performance. The value of the shares and the income from them can go down as well as up and you may not get back the full amount originally invested. The value of overseas investments will be influenced by the rate of exchange. Although CG Asset Management considers the information included in this document to be reliable, no warranty is given to its accuracy or completeness. The Fund Prospectus and Key Information Documents are available at www.cgasset.com