

Real Return Fund

Fund information as at:	Fund price:
-------------------------	-------------

Status:

30th September 2021

£210.80

Open

Investment objective

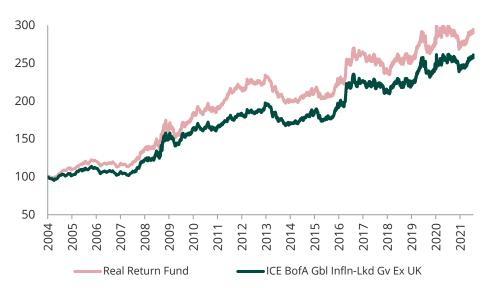
To achieve real returns through long only investment into a global portfolio of government index linked bonds outside the United Kingdom.

Fund information		Re
Fund Size	£614m	1 r
Dividend Yield	< 3%	3 r
Management Fee < £500m	0.30%	6 r
Management Fee > £500m	0.20%	Ye
Total Expense Ratio	0.39%	1 у

Return history (total returns)			
1 month	1.0%	2020	8.0%
3 months	3.7%	2019	2.6%
6 months	7.3%	2018	3.5%
Year to date	2.6%	2017	-4.4%
1 year	-0.5%	2016	22.9%

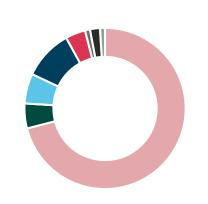
US I/L	1.00%	15/02/46	3.8%
US I/L	2.00%	15/01/26	3.8%
US I/L	2.375%	15/01/27	3.6%
US I/L	0.75%	15/02/45	3.4%
US I/L	1.375%	15/02/44	3.3%

Performance since inception (total return)



Asset allocation

USA	71%
Sweden	5%
Japan	6%
Germany	10%
Canada	4%
Denmark	1%
Australia	2%
Cash	1%



Credit ratings

AAA	100%
AA	0%
A	0%
BBB	0%
BB and below	0%

Characteristics

Number of bonds	66
Yield to Maturity (real)	-1.2%
Average Maturity	9.2 Yrs
Average coupon (real)	1.3%
Composite rating	AAA

Duration history

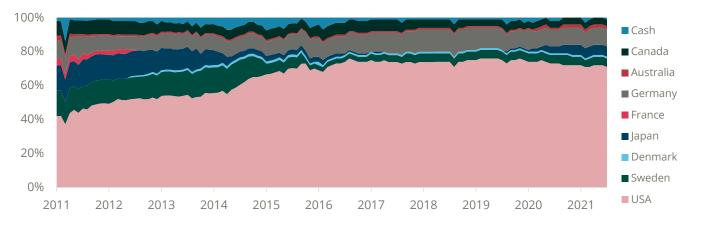
30 Sep 21	8.6
30 Sep 20	8.6
30 Sep 19	7.6
30 Sep 18	6.4
30 Sep 17	6.2
30 Sep 16	5.6

© Copyright CGAM 2021



Real Return Fund

Asset allocation development (%)



Risk data	5 Yr Return Annualised	5 Yr Standard Deviation	5 Yr Max Drawdown	Since Inception Return Annualised	Since Inception Standard Deviation	Since Inception Max Drawdown
Real Return Fund	2.8	8.1	-12.1	6.3	8.6	-15.2
ICE BofA Gbl I/L Gov (Ex UK)	3.0	7.7	-10.0	5.9	8.7	-12.3

Fund	d de	tails

Launch	3rd August 2004
Class size	£472m
No. of holdings	66
Min. investment	£100,000 (Waived at Directors' discretion)
Dealing	Daily Pricing and Dealing cut off 14:00
Dealing fax	+3531 542 2859
ISIN number	IE0034304117
Administrator	Northern Trust
Dividend	Annual £3.33 per share 02/11/20
Eligibility	ISA, SIPP and Direct
Comparator Index	Barclays World (Ex UK) I/L TR
Structure	Dublin listed UCITS Compliant fund. Recognised by the FCA with reporting status.

Managers

Peter Spiller

Peter founded CG Asset Management (CGAM) in 2000 and has managed the fund since inception. Prior to founding CGAM, Peter was a partner and strategy director at Cazenove & Co Capital Management and a US equity investor at Capel Cure Myers.

Alastair Laing

Alastair joined CGAM in 2011 and has managed the fund since that time. Alastair joined CGAM from HgCapital LLP and prior to that worked with the mergers and acquisitions team at Deloitte LLP.

Chris Clothier

Chris joined CGAM in 2015 and has managed the fund since that time. Chris joined CGAM from IPGL Limited, a private investment vehicle. Prior to that he worked at MMC Ventures.

CG Asset Management, 25 Moorgate, London EC2 6AY | Tel + 44 (0)20 7131 4987 | www.cgasset.com

This report is issued to and intended for professional or sophisticated investors, financial advisors and fund platforms. If you are in any doubt about whether the fund is suitable for you, please contact a financial advisor. Performance figures have been calculated by CG Asset Management Ltd based on information provided by Morningstar and Northern Trust International Fund Administration Services (Ireland) Ltd. CG Asset Management is authorised and regulated by the Financial Conduct Authority.

Fund performance is shown after deduction of all fees and management charges, and on the basis of income being reinvested. Past performance is not a guide to future performance. The value of the shares and the income from them can go down as well as up and you may not get back the full amount originally invested. The value of overseas investments will be influenced by the rate of exchange. Although CG Asset Management considers the information included in this document to be reliable, no warranty is given to its accuracy or completeness. The Fund Prospectus and Key Information Documents are available at www.cgasset.com.